Texas Department of Transportation
DALLAS DISTRICT
MOHAMED "MO" K. BUR, P.E. DISTRICT ENGINEER

100% DESIGN SCHEMATIC
SL 12 - SS 482

NET LENGTH OF PROJECT = 0.46 MI

CSJ: 0581-03-124, ETC.

SL 12 - FROM: AT SH 183
TO:

SS 482 - FROM: AT SH 114 AND SH 183
TO:

Dallas County
HIGHWAY CLASSIFICATION
URBAN FREEWAY

MARCH 2019

Design Speeds

- 60 MPH (MAIN LANES) - (P.O.D. SH 183, SH 114)
- 55 MPH (MAIN LANES) - (P.O.D. ASPHALT TRANS.)
- 50 MPH (MAIN LANES) - (P.O.D. FM 482)
- 60 MPH (MAINLINE LANES)
- 50 MPH (MAINLINE LANES)
- 40 MPH (ALL DIRECT CONNECTORS EXCEPT NOTED BELOW)
- 45 MPH (DIRECT CONNECTOR - EB SHB13 TO SB LOOP 12)
- 45 MPH (DIRECT CONNECTOR)
- 35 MPH (CROSS STREETS - LOCAL - GRAUWYLER RD, MARYLAND DR.)
- 20 MPH (U-TURN)

AVERAGE DAILY TRAFFIC 2019 (2039)

SH 12:	22,000 (29,000)
SH 183:	25,000 (35,000)
SH 114:	25,000 (35,000)
FM 482:	25,000 (35,000)
SH 114:	72,800 (107,700)

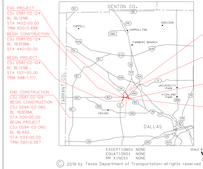

© 2019 by Texas Department of Transportation all rights reserved

Roll: 6 of 9

BRIDGEFARMER & ASSOCIATES, INC.
T B P E F I R M # 3 1 1 2
2350 VALLEY VIEW LANE
DALLAS, TEXAS 75234
TEL: (972) 231-8800 FAX: (972) 231-5900

THESE DOCUMENTS ARE NOT INTENDED FOR PERMIT, BIDDING OR CONSTRUCTION PURPOSES. THEY WERE PREPARED UNDER THE SUPERVISION OF:

NAME: TIM BARKER (EAD)
P.E. NO.: 99843
DATE: 3/22/2019

DATE APPROVED: _____

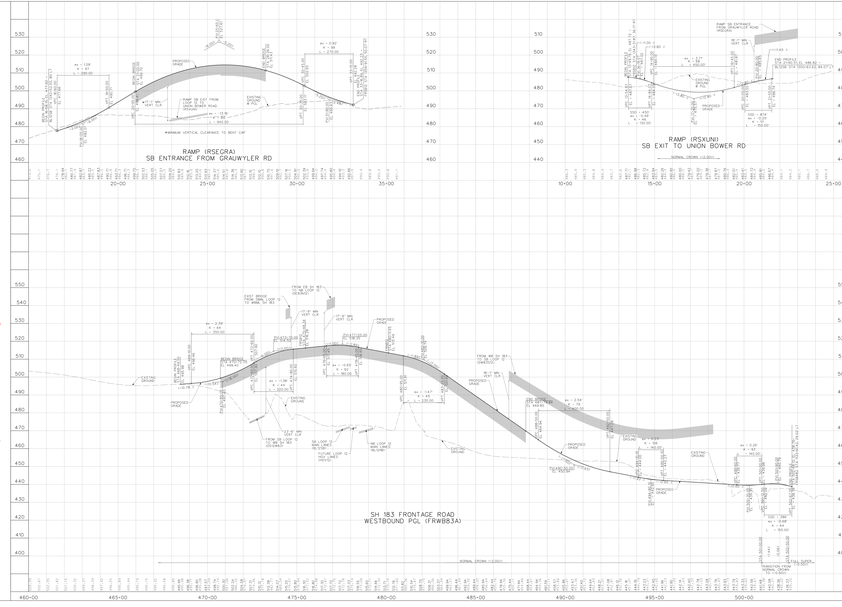

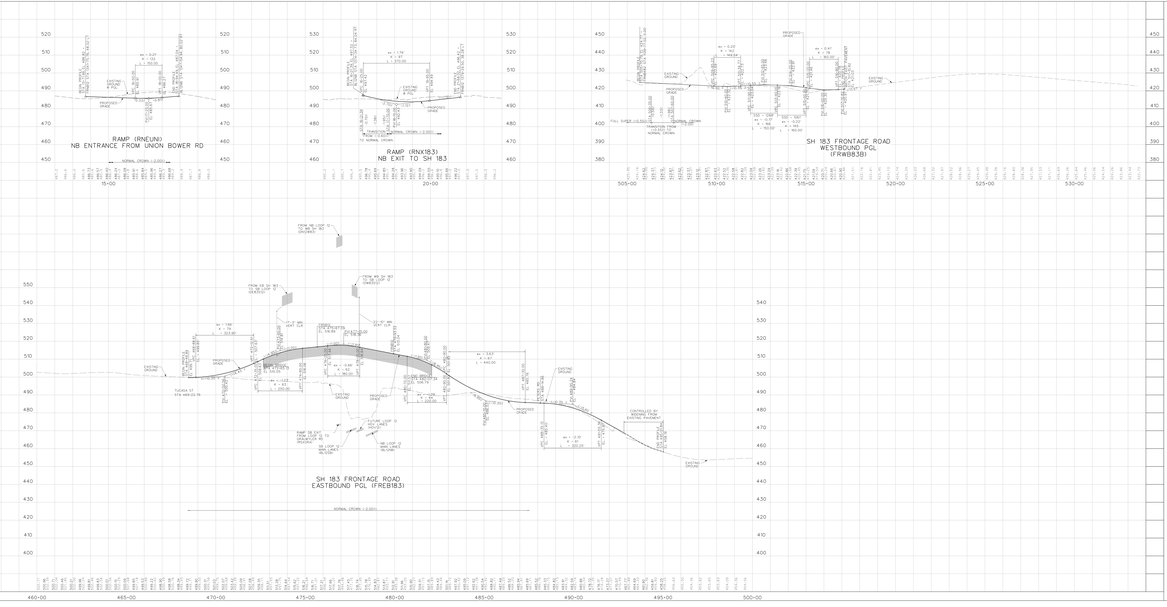

Texas Department of Transportation
DALLAS DISTRICT
MOHAMED "MO" K. BUR, P.E. DISTRICT ENGINEER

100% DESIGN SCHEMATIC
SL 12 - SS 482

NET LENGTH OF PROJECT = 0.46 MI

CSJ: 0581-03-124, ETC.

SL 12 - FROM: AT SH 183
TO:

SS 482 - FROM: AT SH 114 AND SH 183
TO:

Dallas County
HIGHWAY CLASSIFICATION
URBAN FREEWAY

MARCH 2019

Design Speeds

- 60 MPH (MAIN LANES) - (P.O.D. SH 183, SH 114)
- 55 MPH (MAIN LANES) - (P.O.D. ASPHALT TRANS.)
- 50 MPH (MAIN LANES) - (P.O.D. FM 482)
- 60 MPH (MAINLINE LANES)
- 50 MPH (MAINLINE LANES)
- 40 MPH (ALL DIRECT CONNECTORS EXCEPT NOTED BELOW)
- 45 MPH (DIRECT CONNECTOR - EB SHB13 TO SB LOOP 12)
- 45 MPH (DIRECT CONNECTOR)
- 35 MPH (CROSS STREETS - LOCAL - GRAUWYLER RD, MARYLAND DR.)
- 20 MPH (U-TURN)

AVERAGE DAILY TRAFFIC 2019 (2039)

SH 12: 22,000 (29,000)
SH 183: 25,000 (35,000)
SH 114: 25,000 (35,000)
FM 482: 25,000 (35,000)
SH 114: 72,800 (107,700)

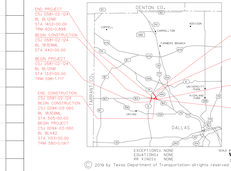

© 2019 by Texas Department of Transportation all rights reserved

Roll: 6 of 9

BRIDGEFARMER & ASSOCIATES, INC.
T B P E F I R M # 3 1 1 2
2350 VALLEY VIEW LANE
DALLAS, TEXAS 75234
TEL: (972) 231-8800 FAX: (972) 231-5900

THESE DOCUMENTS ARE NOT INTENDED FOR PERMIT, BIDDING OR CONSTRUCTION PURPOSES. THEY WERE PREPARED UNDER THE SUPERVISION OF:

NAME: TIM BARKER (EAD)
P.E. NO.: 99843
DATE: 3/22/2019

DATE APPROVED: _____